

# Key facts about pupil learning, teaching and school management in **Tonkolili District**

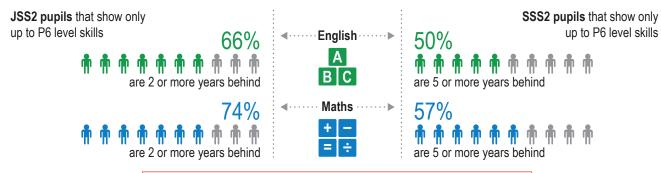


This factsheet is based on findings from the Secondary Grade Learning Assessment (2018).

## Fact 1

In Tonkolili, learning levels of JSS2 and SSS2 pupils are low in both English and Mathematics.





Average learning levels in Tonkolili are lower than the national average

Learning levels of girls are lower than that of boys in Tonkolili.

Pupils that show only up to P6 level skills in English

JSS2 pupils 2 or more years behind

SSS2 pupils 5 or more years behind

JSS2 girls' skills are more limited to lower grades (P6 or below) than boys


Boys

56%


Gender-based differences are larger in Tonkolili than at the national level

# Fact 3

Pupils from wealthier households perform better in English than pupils from poorer households in Tonkolili.



Show only up to P6 level skills in English 2 or more years behind



Wealth-based
English learning
differences are
similar in
Tonkolili and at
the national level

Show only up to P6 level skills in English 5 or more years behind

#### Fact 4

In Tonkolili, a small percentage of JSS and SSS teachers are female. Teacher characteristics in Tonkolili are similar to the national average statistics.

A small percentage of teachers are female

**JSS** 

2%



SSS

4%

Hold Higher Teacher Certificate/ HTC (secondary) qualification

**JSS** 



SSS

41%

Average teaching hours per day

JSS



SSS
2hrs
53mins

Fact 5

Fact 7

87% of JSS teachers now use printed MBSSE lesson plans in Tonkolili. However, 70% of these teachers find it difficult to link learning objectives to the appropriate grade level.



9 in every 10 JSS teachers use printed MBSSE lesson plans in Tonkolili 7 out of 10 JSS
teachers that use
lesson plans in Tonkolili
are unable to link
learning objectives
to the appropriate
grade level



In Tonkolili, a smaller fraction (3 in 10) of teachers make the right links, than at the national level, where 4 in 10 teachers are able to do so

Fact 6

A typical JSS school in Tonkolili has 22 pupils per teacher. The pupil-teacher ratio is the same in SSS schools.

Lesson observations in Tonkolili are conducted in the majority of schools.

JSS pupil teacher ratio



SSS pupil teacher ratio



Lessons are observed in





PTR ratios and lesson observations in Tonkolili compare similarly to the national averages

## Fact 8

Nearly all schools have parent-teacher or community-teacher associations in Tonkolili. Most of these bodies are active, having met at-least once in the current or previous term

Schools with PTA/CTA



86%

PTA/CTA met in current or previous term



iţţi

95%

The percentage of active PTA/CTA bodies is similar in Tonkolili and at the national level

#### **Contact details**

For more details please contact: Diana Ofori-Owusu at +232 76803741

Any views and opinions expressed do not necessarily reflect those of UK Department for International Development (DFID) or the Sierra Leone Ministry of Basic and Senior Secondary Education (MBSSE).