

Key facts about pupil learning, teaching and school management in **Karene District**

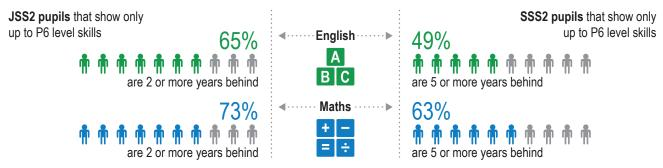


This factsheet is based on findings from the Secondary Grade Learning Assessment (2018).

Fact 1

In Karene, learning levels of JSS2 and SSS2 pupils are low in both English and Mathematics.





Average learning levels in Karene are lower than the national average

In Karene, girls score lower than boys in English and Mathematics.

Pupils that show only up to P6 level skills in English

JSS2 pupils 2 or more years behind

SSS2 pupils 5 or more years behind

Girls 69%


SSS2 girls' skills are more limited to lower grades (P6 or below) than boys

Boys 63%

Gender-based differences are larger in Karene than at the national level

Fact 3

SSS2 pupils from wealthier households perform much better than pupils from poorer households in Karene. However, poorer JSS2 schools perform better in English than wealthier JSS2 pupils.



Show only up to P6 level skills in English 2 or more years behind

Show only up to P6 level skills in English 5 or more years behind

Wealth-based differences at JSS2 level in Karene favour poorer pupils. At SSS2 level, wealth-based differences favour richer pupils and are larger in Karene than at the national level

Fact 4

In Karene, a small percentage of JSS and SSS teachers are female. Most teacher characteristics in Karene are similar to the national average statistics.

A small percentage of teachers are female

JSS

1% (



SSS

<1%

Hold Higher Teacher Certificate/ HTC (secondary) qualification

JSS



34%

SSS

Average teaching hours per day

JSS





SSS
2hrs
22mins

Fact 5

Fact 7

All JSS teachers now use printed MBSSE lesson plans in Karene. However, 61% of these teachers find it difficult to link learning objectives to the appropriate grade level.



10 in every 10 JSS teachers use printed MBSSE lesson plans in Karene

6 out of 10 JSS teachers that use lesson plans in Karene are unable to link learning objectives to the appropriate grade level



In Karene, a similar fraction of teachers make the right links, as at the national level, where only 4 in 10 teachers are able to do so

Fact 6

A typical JSS school in Karene has 23 pupils per teacher. The pupil-teacher ratio is similar in SSS schools.

In Karene, lesson observations are conducted in most schools.

JSS pupil teacher ratio

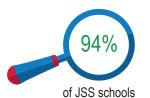




SSS pupil teacher ratio



Lessons are observed in





PTR ratios and the lesson observations in Karene compare similarly to the national averages

Fact 8

All schools have parent-teacher or community-teacher associations in Karene. Most of these bodies are active, having met at-least once in the current or previous term.

Schools with PTA/CTA



100%

PTA/CTA met in current or previous term



The percentage of active PTA/CTA bodies is higher in Karene than at the national level

Contact details

For more details please contact: Diana Ofori-Owusu at +232 76803741

Any views and opinions expressed do not necessarily reflect those of UK Department for International Development (DFID) or the Sierra Leone Ministry of Basic and Senior Secondary Education (MBSSE).